Sunmodule XL SW 315 MONO (33mm frame)





TUV Power controlled: Lowest measuring tolerance in industry



Every component is tested to meet 3 times IEC requirements



Designed to withstand heavy accumulations of snow and ice



Sunmodule Plus: Positive performance tolerance



25-year linear performance warranty and 10-year product warranty



Glass with anti-reflective coating



World-class quality

Fully-automated production lines and seamless monitoring of the process and material ensure the quality that the company sets as its benchmark for its sites worldwide.

SolarWorld Plus-Sorting

Plus-Sorting guarantees highest system efficiency. SolarWorld only delivers modules that have greater than or equal to the nameplate rated power.

25-year linear performance guarantee and extension of product warranty to 10 years

SolarWorld guarantees a maximum performance digression of 0.7% p.a. in the course of 25 years, a significant added value compared to the two-phase warranties common in the industry, along with our industry-first 10-year product warranty.*

*in accordance with the applicable SolarWorld Limited Warranty at purchase. www.solarworld.com/warranty



- Qualified, IEC 61215
 Safety tested, IEC 61730
 Blowing sand resistance, IEC 60068-2-68
 Ammonia resistance, IEC 62716
 Salt mist corrosion, IEC 61701
 Periodic inspection















Sunmodule XL SW 315 MONO (33mm frame)



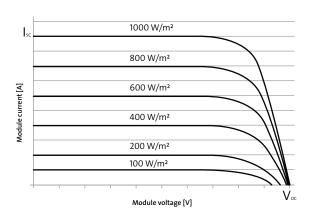
PERFORMANCE UNDER STANDARD TEST CONDITIONS (STC)*

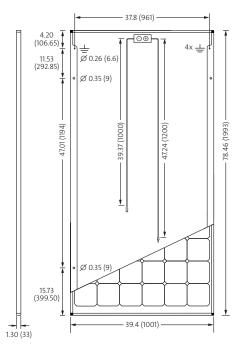
Maximum power	P_{max}	315 Wp
Open circuit voltage	V _{oc}	45.6 V
Maximum power point voltage	V_{mpp}	36.5 V
Short circuit current	I _{sc}	9.35 A
Maximum power point current	I _{mpp}	8.71 A
Module efficiency	η _m	15.79 %

^{*}STC: 1000 W/m2, 25°C, AM 1.5

THERMAL CHARACTERISTICS

NOCT	46 °C
TC I _{sc}	0.042 %/°C
TC _{Voc}	-0.304 %/°C
TC P _{mpp}	-0.43 %/°C
Operating temperature	-40°C to 85°C





PERFORMANCE AT 800 W/m², NOCT, AM 1.5

Maximum power	P _{max}	240.9 Wp
Open circuit voltage	V _{oc}	39.8 V
Maximum power point voltage	V_{mpp}	33.6 V
Short circuit current	I _{sc}	7.77 A
Maximum power point current	I _{mpp}	7.18 A

Minor reduction in efficiency under partial load conditions at 25°C: at 200 W/m², 100% (+/-2%) of the STC efficiency (1000 W/m²) is achieved.

COMPONENT MATERIALS

Cells per module	72
Cell type	Mono crystalline
Cell dimensions	6.17 in x 6.17 in (156.75 x 156.75 mm)
Front	Tempered glass (EN 12150)
Frame	Clear anodized aluminum
Weight	45.2 lbs (20.5 kg)

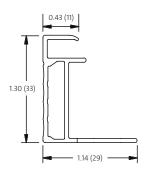
SYSTEM INTEGRATION PARAMETERS

Maximum system voltage SC II / NEC		1000 V
Maximum reverse current		25 A
Number of bypass diodes		3
Design Loads*	Two rail system	113 psf downward 64 psf upward
Design Loads*	Edge mounting	178 psf downward 23 psf upward

 $^{^{*}}$ Please refer to the Sunmodule installation instructions for the details associated with these load cases.

ADDITIONAL DATA

Power sorting ¹	-0 Wp / +5 Wp
J-Box	IP65
Module leads	PV wire per UL4703 with H4 connectors
Module type (UL 1703)	1
Glass	Low iron tempered with ARC



- Compatible with both "Top-Down" and "Bottom" mounting methods
- ☐ Grounding Locations:
 - 4 locations along the length of the module in the extended flange.

¹⁾ Measuring tolerance (P_{max}) traceable to TUV Rheinland: +/- 2% (TUV Power Controlled).